



Index

- 04-05 | What is CHIARO
 - 06 | Technical specs
 - 07 | **Size**
 - 08 | **Sections 2**"
 - 09 | Sections 3.25"
 - 10 | Sections 5.25"
 - 11 | Example of installation
 - 12-13 | Photometric case study
 - 14-17 | Cables position and options
 - 18-21 | **Gallery**

CHIARO

The architecture of light.


The CHIARO line enthusiastically represents one among our great creations, a product series developed in collaboration with Armstrong Ceilings Solutions, the renowned American company specializing in ceiling and wall solutions.

With careful design, the CHIARO line integrates harmoniously with Armstrong Ceilings, providing uniform, glare-free lighting for the rooms in which it is installed.

Reflected light technology is one of the most distinctive features of this product line. Thanks to it, light emission is uniform across the entire surface, preventing the formation of brightly lit areas or annoying glare spots.

The result is homogeneous lighting that creates a pleasant and comfortable environment.

The luminous surface of CHIARO products is made of an anti-reflective satin material, so as to avoid any visual disturbance or discomfort resulting from unwanted reflections. Standard finishes available for the housing include RAL 9010 White and Black, but you can request color customization according to the RAL scale to match the product to the desired aesthetic for your environment.



The CHIARO line offers a variety of standard widths, and lamp lengths are customizable to ensure perfect installation and integration with Armstrong ceilings; this flexibility allows you to meet the specific needs of each project, offering tailored lighting solutions.

CHIARO lamps are distinguished by their clean and refined appearance, characterized by the absence of perimeter frames that could compromise the overall aesthetics.

The synergy between Armstrong Ceilings' experience in the ceiling sector and Backlight srl's expertise in producing high-quality lighting results in a product that combines functionality, aesthetics and exceptional performance: CHIARO

Technical Specs

COLOR TEMPERATURE	
	2000 K 2700 K 3000 K 3500 K 4100 K 5000k Tun. White Tun. White Custom range 2000-6500K 2700-6500K Tun. White*
	*Under request for a minimum order quantity to be define.
CRI	> 95
INPUT VOLTAGE	24VDC
DRIVER	AC DC 24V DC OUTPUT (class 2 Power Unit)
DIMMABILITY	✓ by all existing systems (PWM, ELV/MLV, 0-10V, DALI, DALI 2, LUTRON, DMX)
POWER CONSUMPTION	STANDARD BRIGHT 14 W / meter - 4.5 W / foot (long side) HIGH BRIGHT 28 W / meter - 9 W / foot (long side)
LUMEN DELIVERED	STANDARD BRIGHT 890 lum del / meter - 290 lum del / foot (long side) HIGH BRIGHT 1780 lum del / meter - 580 lum del / foot (long side)
IP GRADE	IP40 for Dry Location (IP54 for Damp Location under request) / IK10
DIMENSIONS	Min Length 4" (101.6 mm) Max length 120" (3048 mm) Widths 2" (50.8 mm) - 3.25" (82.55 mm) - 5.25" - (133.35 mm)
MAX DISTANCE	Max distance between driver and fixture 10 meters (~ 400"). For longer distances contact us.
CABLE SIZE	2 x 18 AWG
SDCM	3
LED EFFICACY	128 Lumen / Watt
WEIGHT	25 Kg /mq (5.7 lbs / sq. ft)
LIFE TIME	70.000 hrs
WARRANCY	3 Years (36 month)
CERTIFICATIONS	CE ERI c(U)us (V)

Sizes





CUSTOM LENGTH:

from 4" - (101,6mm) to 120" - (3048mm)

Section 2"

* STANDARD LENGTH:

23" — 584,2mm 23.375" — 593.725mm

47.375" — 1203.325mm

95" ——— 2413mm

95.25" — 2419.35mm

95.75" — 2432,05mm

* CUSTOM LENGTH:

from 4" (101,6mm)

to 120" (3048mm)

CROSS SECTION

SLIDING
INTEGRATION BRACKET
by Backlight

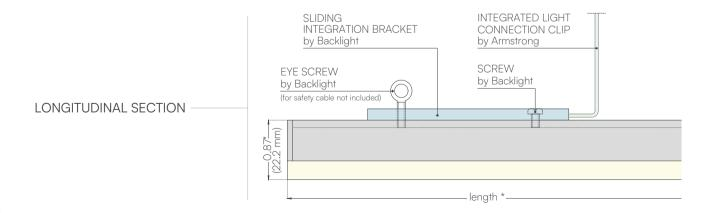
SCREW
by Backlight

SCREW
by Backlight

SCREW
by Backlight

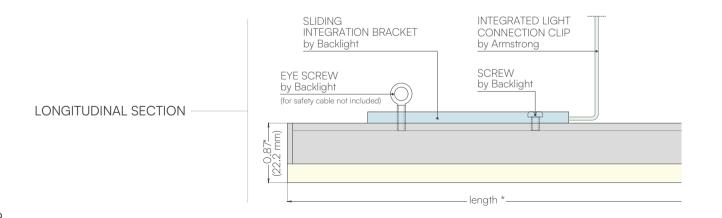
INTEGRATED LIGHT CONNECTION CLIP by Armstrong

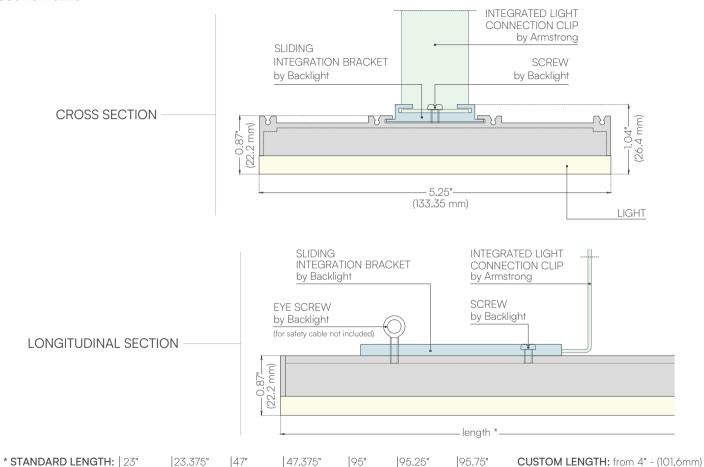
LIGHT



Section 3.25"

INTEGRATED LIGHT CONNECTION CLIP by Armstrong * STANDARD LENGTH: SLIDING 23" — 584.2mm INTEGRATION BRACKET **SCRFW** 23.375" — 593.725mm by Backlight by Backlight 47" ——— 1193.8mm 47.375" — 1203.325mm 95" ——— 2413mm **CROSS SECTION** (26.4 mm) 0.87" 2.2 mm) 95.25" —— 2419.35mm 95.75" —— 2432.05mm * CUSTOM LENGTH: from 4" (101,6mm) 3.25" to 120" (3048mm) (82.55 mm) LIGHT





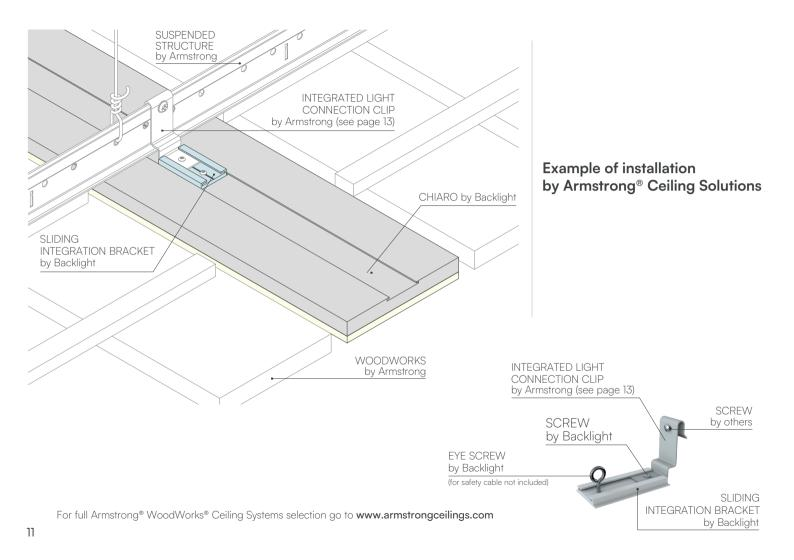
2419,35mm

2432,05mm

to 120" - (3048mm)

584,2mm | 593,725mm | 1193,8mm | 1203,325mm | 2413mm


10

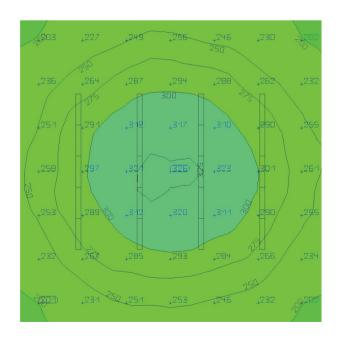


Photometric case study


Example of a room 3 x 3 x h 2.70 meters (118" x 118" x h 106") with 4 lamps HIGH BRIGHT 50.8 x 1524 mm (2" x 60") static white.

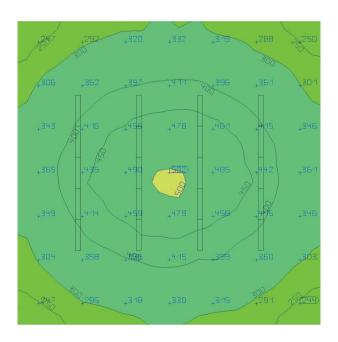
Floor calculation H 0.00 meters (0")







Desk calculation H 0.80 meters (31.5")

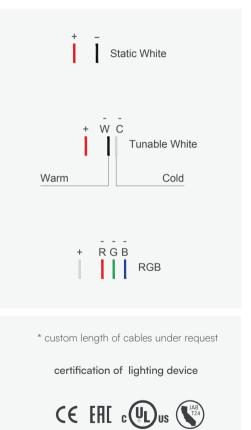




Cables position and options

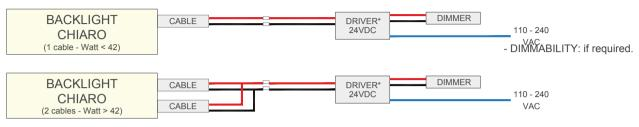




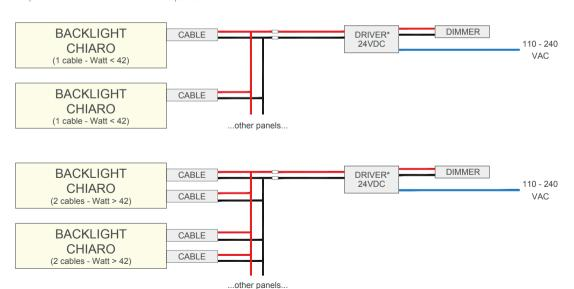


Wiring

Example of static white - 1 driver for 1 panel



Example of static white - 1 driver for more panels



15

Assembly instructions

1) Insert the Sliding Integration Brackets in the track on the back of CHIARO lamp.



3) Slide the system manually and screw it on the Armstrong® suspended structure.



5) if needed, use the eye/ring screws for safety cables.



2) Screw the Armstrong® Integrated Light Connection Clips on the Sliding Integration Brackets (for type of clips refer to our technical catalogue).



4) Turn the eye/ring screws by hand for a safety lock.



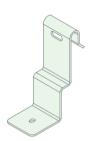
6) Connect the power cables coming from the driver and enjoy your light.



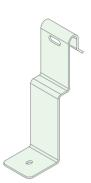
Some example of Integrated Light Connection Clips* by Armstrong® Ceiling Solutions



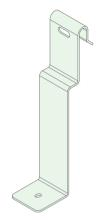
8171WLSPC01 WoodWorks® Linear Solid Wood Panels



8171WGB0C01 WoodWorks® Grille



8171WGB0C02 WoodWorks® Grille



8171WGB0C03 WoodWorks® Grille



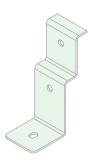
8171WGTTC01 WoodWorks® Grille Tegular



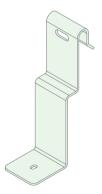
8171WGTTC02 WoodWorks® Grille Tegular



8171WGTTC03 WoodWorks® Grille Tegular




8171WGTMC01 (mount on 24" stabilizer bar) WoodWorks® Grille Tegular




8171WLVPC01 WoodWorks® Linear Veneered Panels









Discover all our most famous products that have made and still make lighting history.

MAGIC CLOUD Custom Uniform Lighting Panels

FLUSH Custom Uniform Lighting Bars

HALO Custom uniform Lighting Frames in a single piece

HIDE Line of Uniform Lighting Circles

PILL Plasterboard built-in Square and Round Lights

WETTY WET / IP67 Line

CHIARO Lighting Integration for ARMSTRONG CEILINGS

STAMP Creative light on plasterboard



www.backlightsrl.com

*⇒*ACKLIGHT

Via Alessandro Volta, 5 20876 Ornago (MB) Italy

+39 039 6010396 www.backlightsrl.com info@backlightsrl.com

